How to Sign in to Microsoft Teams with @AD.SIT account for SIT lecturers and SIT officers

- 1. Go to https://accounts.sit.kmutt.ac.th/KMUTT2SIT
- 2. Type KMUTT email address and KMUTT password and click Sync button

| | *Empowering Bour | Idless Digital Transformation | |
|-------------------|--------------------|-------------------------------|--|
| | | ormation Technology | |
| | | | |
| Sync KMU | JTT password | to SIT | |
| 2 -w | icome, picase syne | | |
| KMUTT email addre | | @kmutt.ac.th | |
| | d: | | |
| KMUTT passwo | ait | | |

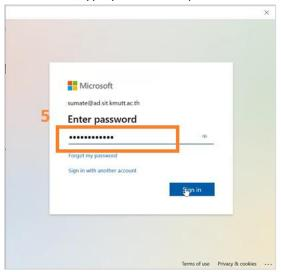
3. Next screen, found the successful result page and inform your @AD.SIT User ID such as <u>sumate@ad.sit.kmutt.ac.th</u> for using to sign in to Microsoft Teams

| | UTT password were synced to SIT successfully Now your SIT password is the same KMUTT SIT User ID: sumate | | | | |
|-----------------|--|--|--|--|--|
| 1 | @AD.SIT User ID: sumate@ad.sit.kmutt.ac.th | | | | |
| SIT User | ID is used for: | | | | |
| Classro | om on Demand | | | | |
| | Checking | | | | |
| Service | | | | | |
| net publication | anes aff Web-based Email (@sit.kmutt.ac.th) | | | | |
| SIT VP | | | | | |
| SIT W | - | | | | |
| SIT Gu | uest WiFi Account Service | | | | |

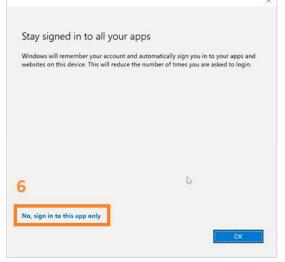
4. Open Microsoft Teams and type your @AD.SIT User ID and click Next button

| | Microsoft | |
|---|---------------------------|---|
| 4 | Sign in | |
| | sumate@ad.sit.kmutt.ac.th | _ |
| | No account? Create one! | |
| | Next | |
| | Next | |

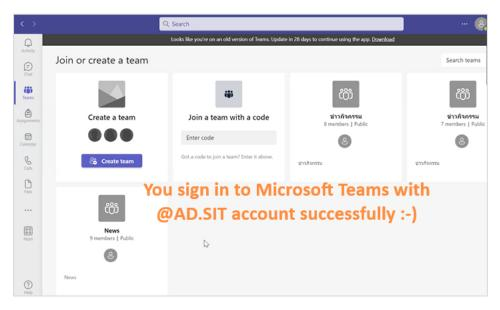
5. Next screen, type your KMUTT password and click Sign in button



6. Next screen, click at No, sign in to this app only



7. Congratulations, you sign in to Microsoft Teams with @AD.SIT account successfully.



Created by Sumate Maneesart 29/5/2024 13:15